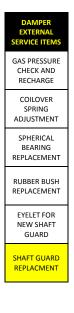
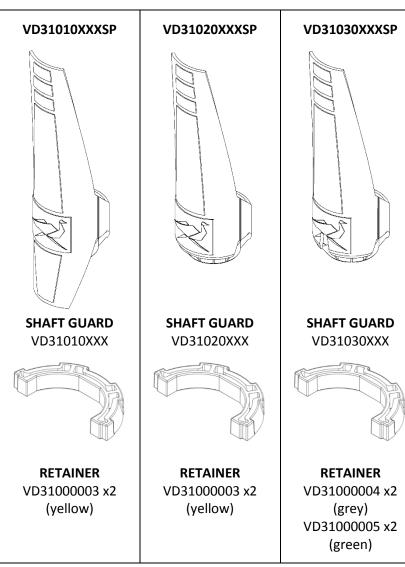
1.6



PARTS



BP-51 applications utilise 3 different Shaft Guard designs.

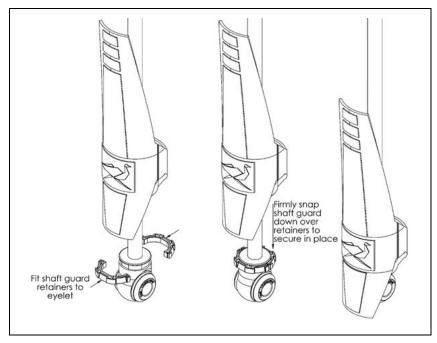
•

•

- <u>VD31010XXXSP</u> Guards for Dampers fitted to the in front of the rear axle.
- <u>VD31020XXXSP</u> Guards for Dampers fitted to behind the rear axle
- <u>VD31030XXXSP</u> Guards with a cut out to clear mounting brackets.

Each of these designs is available in different lengths. Refer to Parts For Your BP-51 for the part number for each application.

GUARD FITMENT PROCEDURE



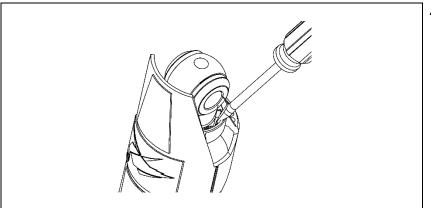
Guards can be mounted to the Eyelet with Damper Bolt mounted from the side or from the front.

Refer to vehicle or BP-51 fitting instructions to determine correct mounting orientation.

- 1. Fit Shaft Guard over Eyelet.
- 2. Fit Retainers to Eyelet.
- 3. Align the Guard with Retainers and pull down to secure.

SHAFT GUARD REPLACEMENT





4. Check Retainers are completely secured by Guard. Use a flat blade screwdriver to poke Retainer under tab on guard if required.

EXTERNAL SERVICE ITEMS
GAS PRESSURE CHECK AND RECHARGE
COILOVER SPRING ADJUSTMENT
SPHERICAL BEARING REPLACEMENT
RUBBER BUSH REPLACEMENT
EYELET FOR NEW SHAFT GUARD
SHAFT GUARD REPLACMENT

DAMP