RHINO-RACK

VACB Hardware Kit

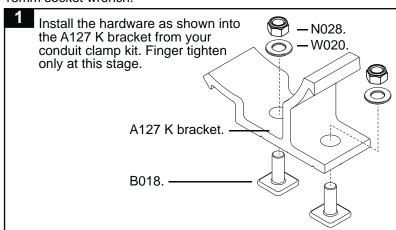
Item	Component Name	Qty	Part No.
1	M8 nyloc nut	2	N028
2	M8 x 17mm flat washer	2	W020
3	M8 x 16mm T-bolt	2	B018
4	Instructions	1	R1671

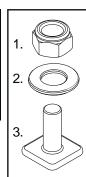
Note:

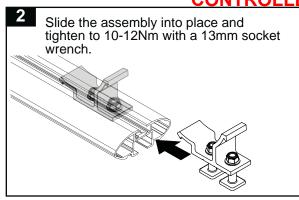
For use with BC2,3 and 4 when mounting to VA crossbars.

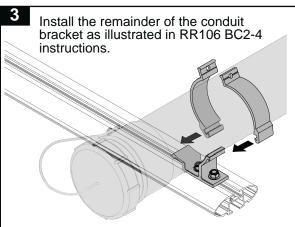
Tools require:

13mm socket wrench.









Document: R1671 Prepared by: Kayle Everett Authorised: Chris Murty

Issue: 01 Date: 09/11/17

RHINO-RACK

VACB Hardware Kit

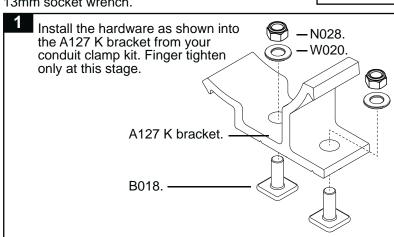
Item	Component Name	Qty	Part No.
1	M8 nyloc nut	2	N028
2	M8 x 17mm flat washer	2	W020
3	M8 x 16mm T-bolt	2	B018
4	Instructions	1	R1671

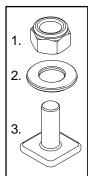
Note:

For use with BC2,3 and 4 when mounting to VA crossbars.

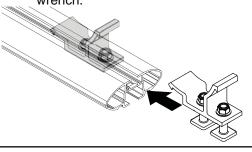
Tools require:

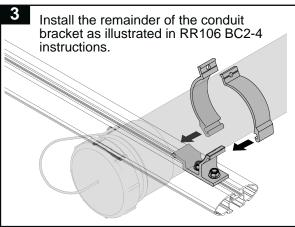
13mm socket wrench.





CONTROLLED Slide the assembly into place and tighten to 10-12Nm with a 13mm socket wrench.





Document: R1671 Prepared by: Kayle Everett Authorised: Chris Murty

Issue: 01 Date: 09/11/17